
March 2, 2022 Austin G. Oswald

Introduction to QDAS



Agenda

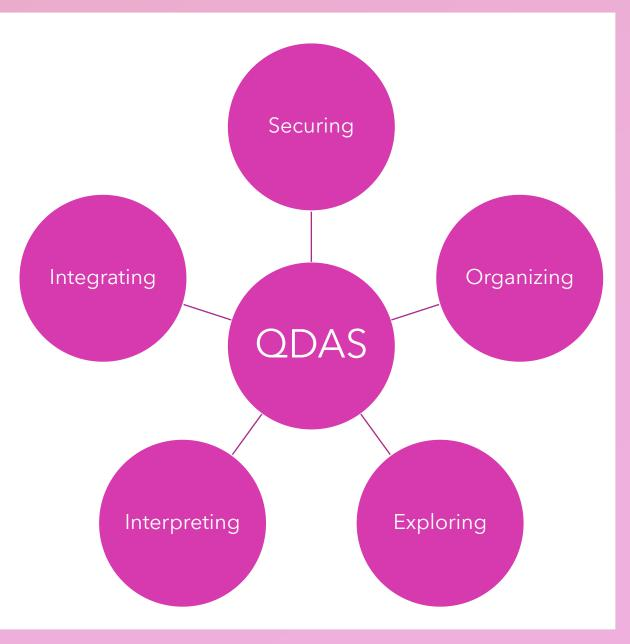
- Check in
- Discussion of readings
- Lecture
- Small group work



Image by Artem Bryzgalov via Unsplash, shared under the Unsplash license.

Introduction to QDAS

- Designed within the culture of qualitative research and for the purpose of supporting that research
- Never neutral nor overly deterministic
- There are many QDAS programs
- Programs are constantly being updated



The Affordances of MAXQDA

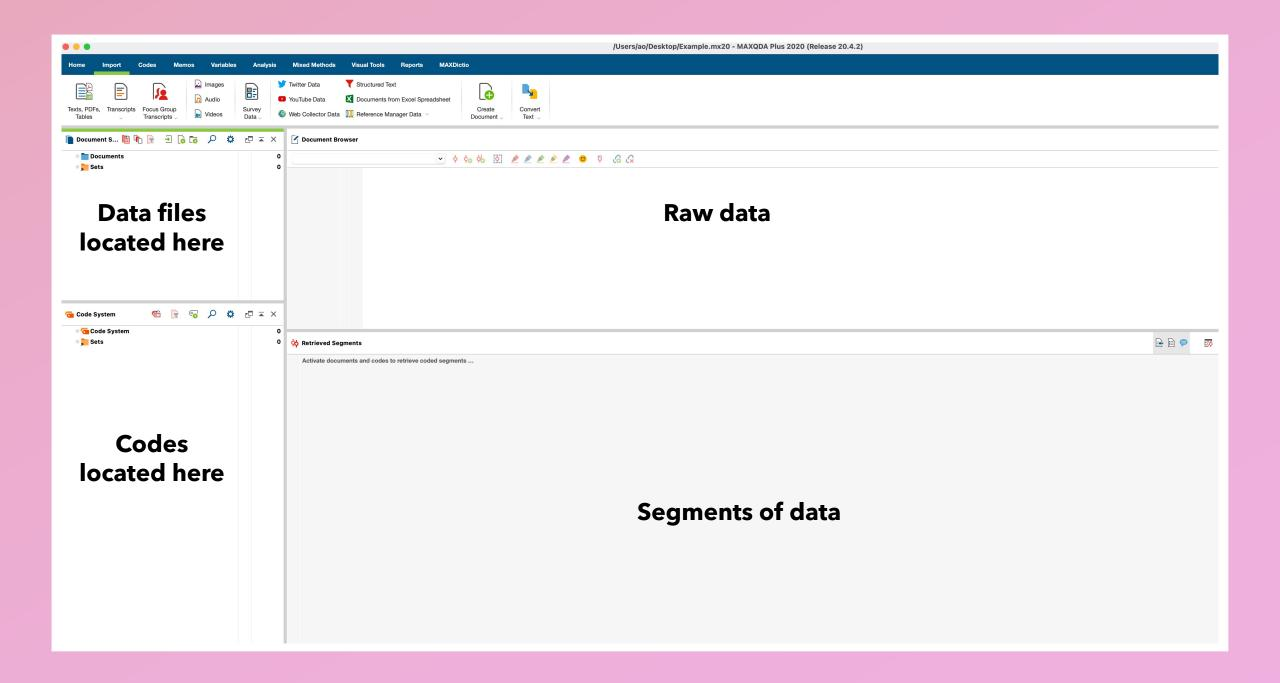
- Multiple languages
- It's user-friendly and intuitive
- Well-suited for file-sharing and combining
- Multiple ways to do everything (fit the program to your approach)
- Potential for integrating quantitative data
- Visualization functionality
- Twitter functionality

Other Functionalities of MAXQDA

- Windows and Mac versions are identical
- Analyze text, images, audio, and video
- Strong focus on mixed methods and integration
- Additional visualization tools (document portraits, codelines, code relations browser etc) - use of colors must be thought out in advance
- MAXQDA can open Atlas.ti and Nvivo files (with limitations)
- Analyze twitter data

MAXQDA Language

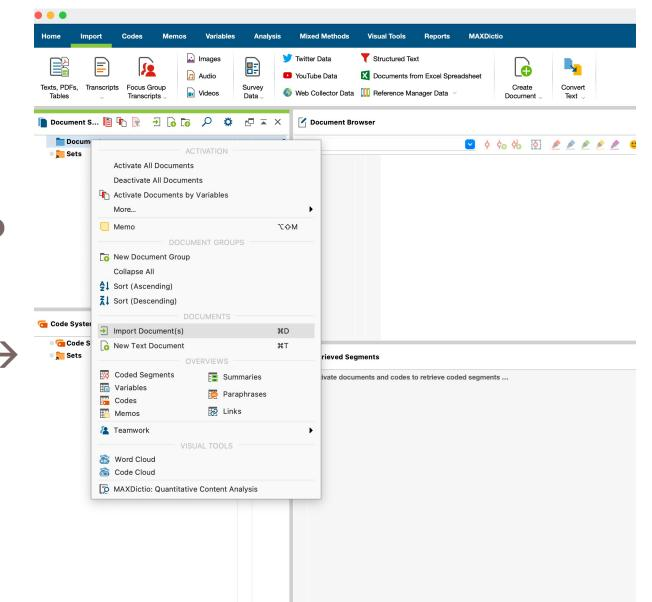
- Documents Are your data files, located in the Document System
- Codes are the labels you assign to data, located in the Code System
- Memos are your analytic thoughts, they can be attached to a document, code, section of data, or freely associated. Memos are timestamped
- Activate a feature to identify/isolate certain documents/codes for further analysis



Importing documents

There are multiple ways to import documents into MAXQDA

- Top ribbon under import → Text, PDFs, Tables
- Right click Documents →
 Import Documents
- Drag and drop into documents

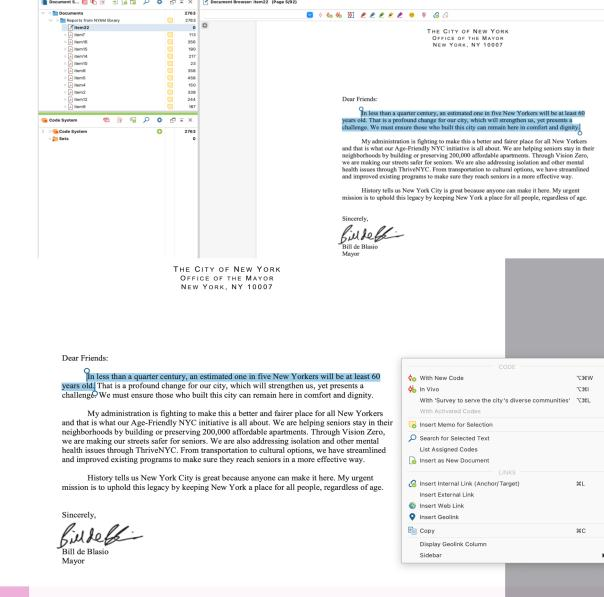


/Users/ao/Desktop/Dissertation Research/Paper 1/Queering Age-Friendly NYC.mx20 - MAXODA Plus

Home	Import	Codes	Mernos Variat	les Analysis	Mixed Methods	Visual Tools	Reports	MAXDictio		
on (<u></u>	Å	\sim	🔶 Code Favorite	15	1 Import Code				â
C C	<u>e.</u>	NT.		A Keyboard Sho	Keyboard Shortcuts for Codes		Export Code System ~			
New Code	Creative Coding	Smart Coding Tool	Subcode Statistics	🤣 Code Alias Ta	ble	Import Coder	and Memos fr	om Excel Spreads	sheet	Code Cloud

📗 Document S... 📗 🌇 🕞 🔁 🔓 🔎 🌞 🖅 🏛 🗙 📝 Document Browser: item22 (Page 5/92)

...



Coding data

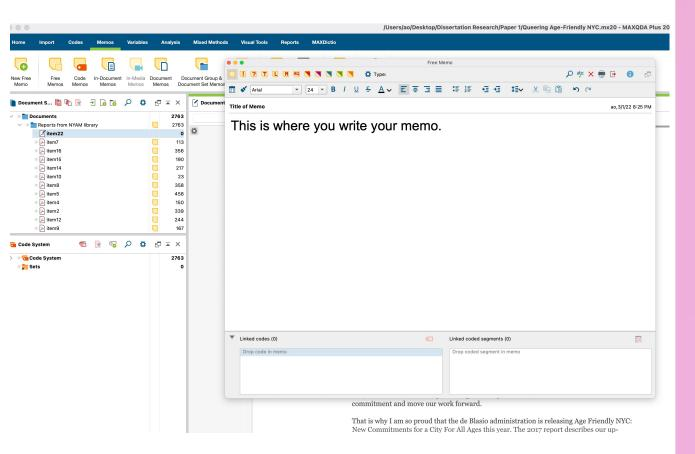
Highlight and

- Right click
- Drag and drop
- In the top ribbon under Codes \rightarrow New Code

Memos

Highlight and

- Right click
- Top ribbon under
 Memos → New Free
 Memo



Class Activity

Working in small groups, explore the various functionalities of MAXQDA and learn a new technique not covered in class. Share with the larger group.



Image by John Schnobrich via Unsplash, shared under the Unsplash license.